CSUN Follow-Up Project

David Nazarian College of Business & Economics:

<u>Undergraduate Programs</u>

Bachelors in Management

CSUN Follow-Up Groups: Descriptions

<u>Success Stories</u>: Students who entered CSUN in 1995-2005 as Freshmen or Transfers who graduated from CSUN with Bachelor's degrees only.

<u>Problem Children</u>: Students who entered CSUN in 1995-2005 as Freshmen or Transfers who dropped out of CSUN and did *not* complete degrees elsewhere.

<u>Stars</u>: Students who entered CSUN in 1995-2005 as Freshmen or Transfers, completed Bachelor's degrees at CSUN *or* elsewhere, *and* completed a Graduate degree elsewhere.

Other People's Children: Students who entered CSUN in 1995-2005 as Freshmen or Transfers, left CSUN before completing a degree, and earned Bachelor's degrees elsewhere.

Notes

- 1. Earnings are adjusted to 2012 Dollars.
- 2. Earnings are reported for California workers whose earnings are covered by Unemployment Insurance at 2, 5 and 10 years after education exit.
- 3. Individuals are included in each time period if they have *no more than* two (2) consecutive quarters without earnings in that time period.

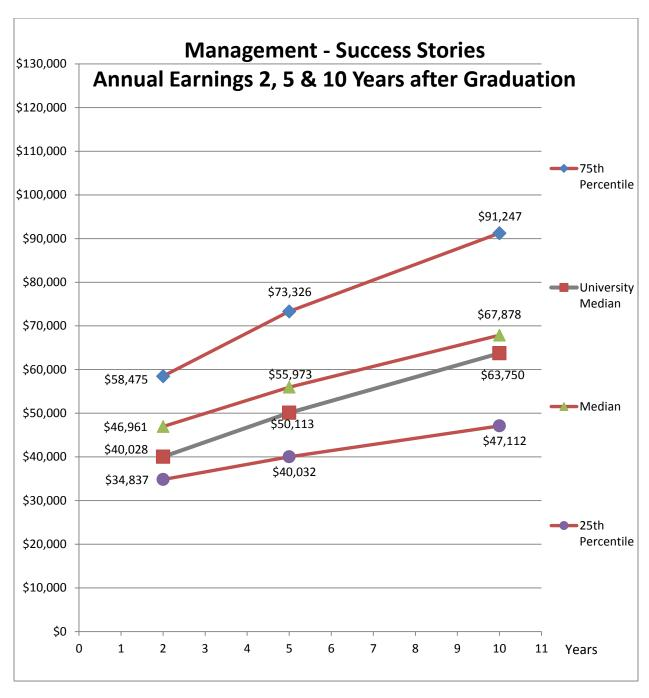
Business & Economics

Bachelors in Management

	2 years after education exit				
Path	Average	Median	Number of students found	Potential number of students to find	Percentage of students found
Success Stories	\$47,637	\$46,961	786	1,009	78%
Problem Children	Too little or no information.				
Stars	\$62,983	\$55,954	42	53	79%
Other People's Children	\$48,932	\$45,561	17	24	71%

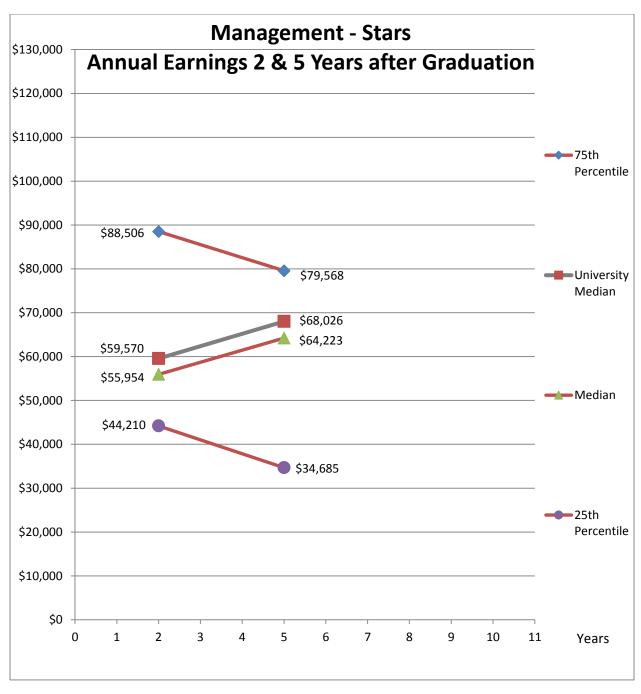
	5 years after education exit				
Path	Average	Median	Number of students found	Potential number of students to find	Percentage of students found
Success Stories	\$57,716	\$55,973	703	1,007	70%
Problem Children	Too little or no information.				
Stars	\$60,692	\$64,223	16	22	73%
Other People's Children	\$65,973	\$64,524	11	13	85%

	10 years after education exit				
Path	Average	Median	Number of students found	Potential number of students to find	Percentage of students found
Success Stories	\$71,437	\$67,878	183	278	66%
Problem Children	Too little or no information.				
Stars	Too little or no information.				
Other People's Children	Too little or no information.				



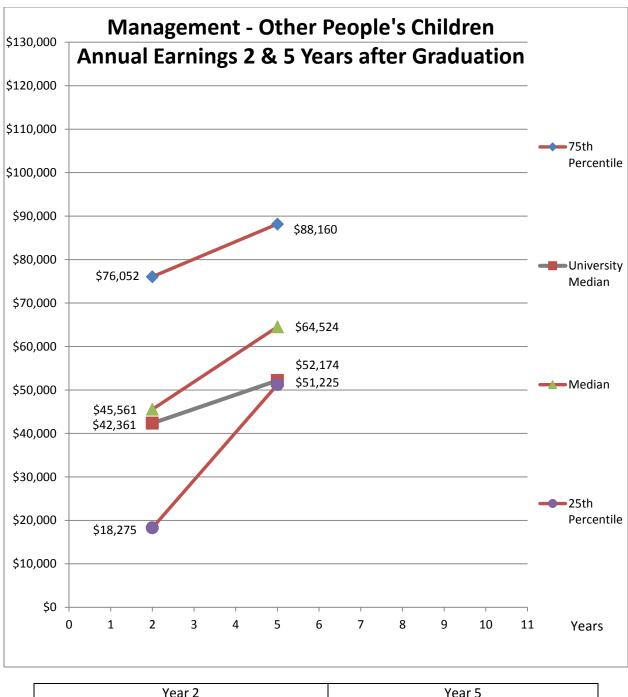
Year 2	Year 5	Year 10
Number found = 786/1009	Number found = 703/1007	Number found = 183/278
Percentage found = 78%	Percentage found = 70%	Percentage found = 66%

- 1. Earnings are adjusted to 2012 Dollars.
- 2. Success Stories: Students who entered CSUN in 1995-2005 as Freshmen or Transfers who graduated from CSUN with Bachelor's degrees only.
- 3. Earnings are reported for California workers whose earnings are covered by Unemployment Insurance at 2, 5 and 10 years after education exit.
- 4. Individuals are included in each time period if they have no more than two (2) consecutive quarters without earnings in that time period.



Year 2	Year 5
Number found = 42/53	Number found = 16/22
Percentage found = 79%	Percentage found = 73%

- 1. Earnings are adjusted to 2012 Dollars.
- 2. Stars: Students who entered CSUN in 1995-2005 as Freshmen or Transfers, completed Bachelor's degrees at CSUN or elsewhere, and completed a Graduate degree elsewhere.
- 3. Earnings are reported for California workers whose earnings are covered by Unemployment Insurance at 2, 5 and 10 years after education exit.
- 4. Individuals are included in each time period if they have no more than two (2) consecutive quarters without earnings in that time period.



Year 2	Year 5
Number found = 17/24	Number found = 11/13
Percentage found = 71%	Percentage found = 85%

- 1. Earnings are adjusted to 2012 Dollars.
- 2. Other People's Children: Students who entered CSUN in 1995-2005 as Freshmen or Transfers, left CSUN before completing a degree, and earned Bachelor's degrees elsewhere.
- 3. Earnings are reported for California workers whose earnings are covered by Unemployment Insurance at 2, 5 and 10 years after education exit.
- 4. Individuals are included in each time period if they have no more than two (2) consecutive quarters without earnings in that time period.